A guide to claiming tax relief for Personal Income Protection on revenue.ie

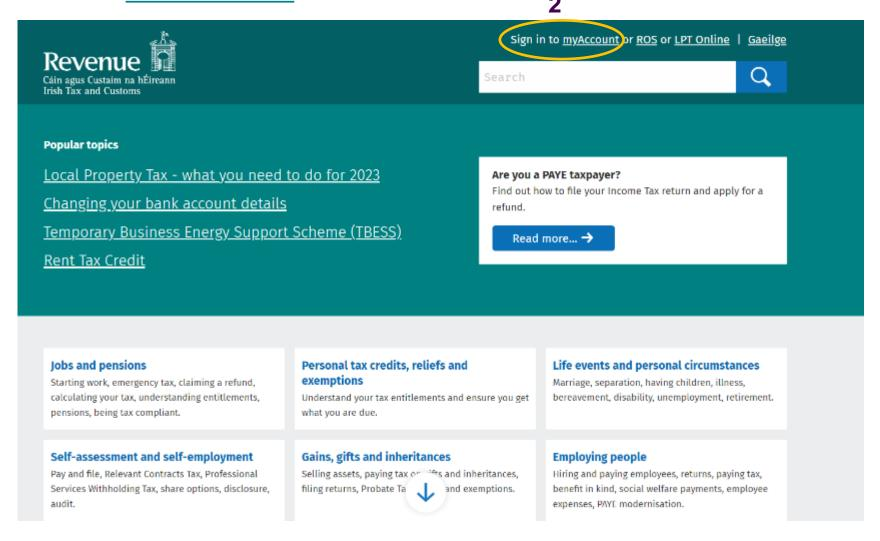
This process should be done on an annual basis to ensure tax relief is received.

The examples provided in this document are for illustration purposes, the steps indicated in the examples may vary. The information is correct as at 31/01/2023



Claim Tax Relief for Personal Income Protection

1 Go to www.revenue.ie





Claim Tax Relief for Personal Income Protection

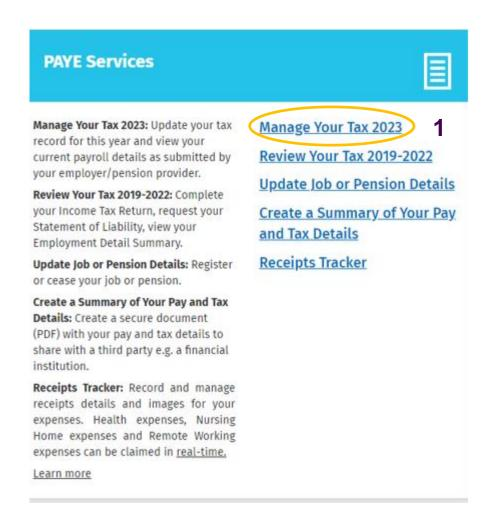
Overview

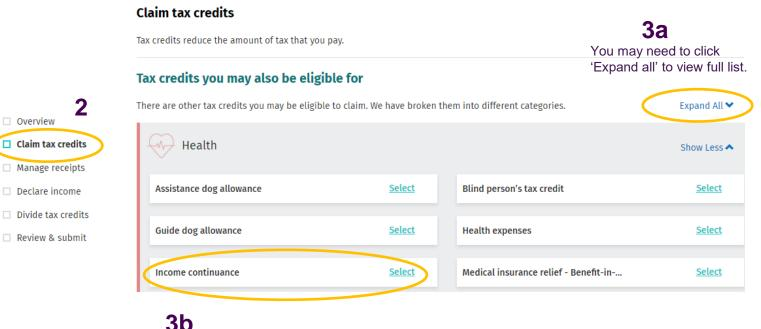
Claim tax credits

Manage receipts

□ Declare income

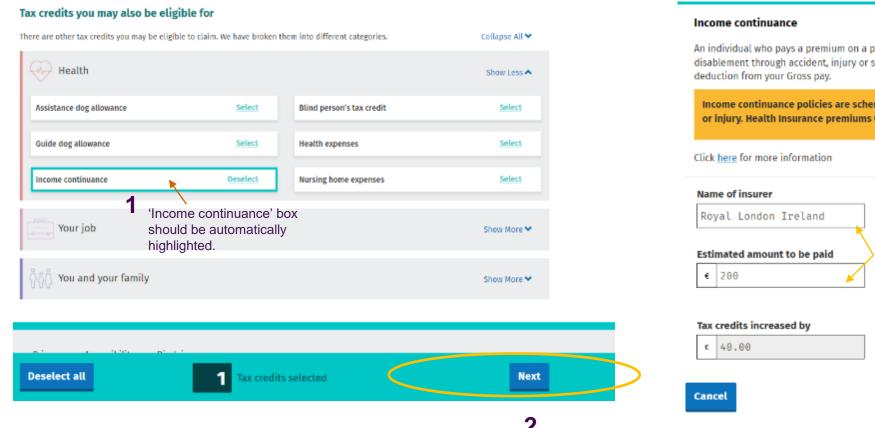
□ Review & submit

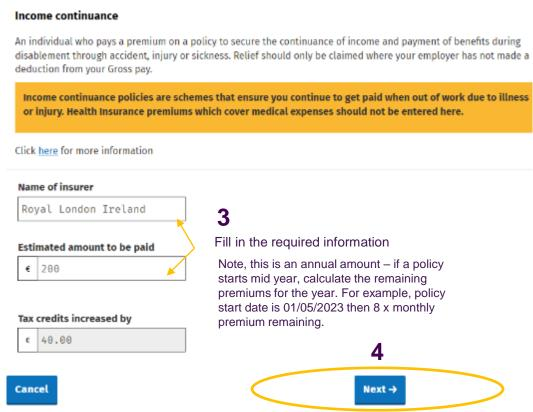






Claim Tax Relief for Personal Income Protection



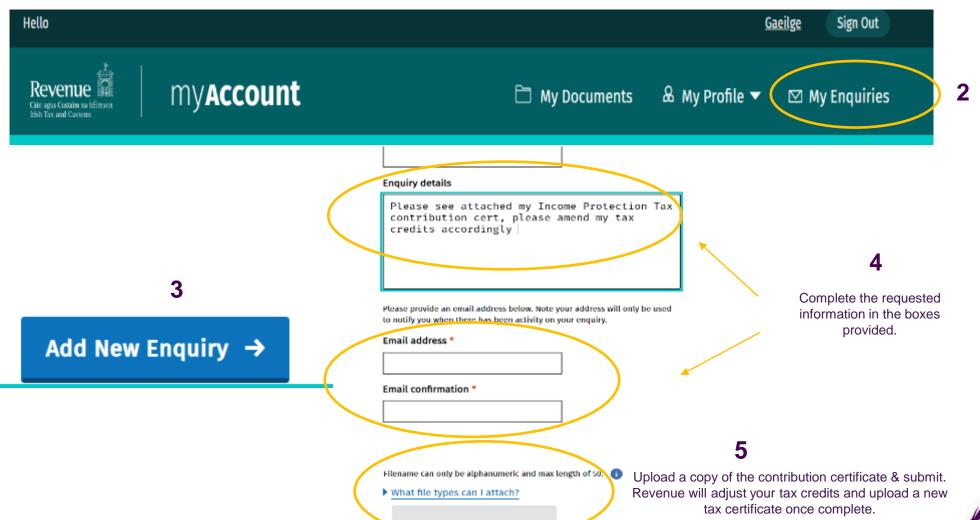


After you click 'Next' in step 4, it will submit the information and update in the background. You then need to go back to 'Myaccount' to upload the tax cert – see next slide for how to do this.

Uploading the Income Protection Certificate

1 To upload the tax cert go to the 'Myaccount' homepage. (There should be a button in the left navigation that you can click to go back to it)

← Back to myAccount



Drop files here..





For Financial Broker use only.

Royal London Insurance DAC, trading as Royal London Ireland, is regulated by the Central Bank of Ireland. Royal London Insurance DAC is registered in Ireland, number 630146, at 47-49 St Stephen's Green, Dublin 2. Royal London Insurance DAC is a wholly owned subsidiary of The Royal London Mutual Insurance Society Limited which is registered in England, number 99064, at 55 Gracechurch Street, London, EC3V 0RL.